INVESTOR PRESENTATION

March 2025

NEO DECOR TECH

Decors and surfaces for sustainable living.

DISCLAIMER

This document has been prepared by Neodecortech S.p.A. ("NEODECORTECH") solely for use in connection with the presentation of the Company to potential investors and shareholders and may not be used for any other purposes.

The information contained in this document has not been independently verified and no representation or warranty express or implied is made as to, and no reliance should be placed on the fairness, accuracy, completeness or correctness of the information or opinions contained herein.

Certain information contained in this presentation may contain forward looking statements which involve risks and uncertainties and are subject to change. Actual results may differ materially from those contained in any forward-looking statement due to a number of significant risks and future events which are outside NEODECORTECH's control and cannot be estimated in advance such as the future economic environment and the actions of competitors and others involved on the market. These forwardlooking state- ments speak only as at the date of this presentation.

NEODECORTECH cautions you that forward looking-statements are not guarantees of future performance and that its actual financial position, business strategy, plans and objectives of management for future operations may differ materially from those made in or suggested by the forward-looking statements contained in this presentation.

In addition, even if NEODECORTECH's financial position, business strategy, plans and objectives of management for future operations are consistent with the forward-looking statements contained in this presentation,

those results or developments may not be indicative of results or developments in future periods.

NEODECORTECH expressly disclaims any obligation or undertak- ing to disseminate any updates or revisions to any forward-looking statements contained herein to reflect any change in NEODE- CORTECH expectations with regard thereto or any change in events conditions or circumstances on which any such statement is based.

The information and opinions contained in this document are provided as at the date of this presentation and are subject to change without notice. The recipient will be solely responsible for conducting its own assessment of the information set out in this presentation and for any underlying business decision. NEODECORTECH has not made an independent evaluation or appraisal of its own shares, assets or liabilities (contingent or otherwise).

None of NEODECORTECH, its shareholders, or any of their respec- tive affiliates, advisers or representatives shall have any liability whatsoever (in negligence or otherwise) for any loss howsoever arising from any use of this document or its contents or otherwise arising in connection with this document.

The information contained in this presentation may constitute inside information pursuant to EU Regulation n. 596/2014, therefore the recipient undertakes to comply with the applicable regulations and, in particular, to not disclose them (i.e. by transmitting, circulating or publishing) in any way.

By accepting this presentation, you acknowledge and agree to be bound by the foregoing limitations and restrictions.

Investor Presentation

INDEX

1. Company overview

At a glance Group structure Vertical integration benefits Intercompany flows: economics circular economy Industry structure Strategic positiong Wide and diversifed portfolio product Sales mix: product & geography Experienced managemenent team Key financial numbers Shareholders and market data

2. Economics & financials 2020 - 2024

Financial results Net sales Ebitda & ebitda margin Net income Net working capital 2024 cash flow analysis Net financial position Consolidated debt maturity 4. ESG approach

Certifications Survey Sustainability Circular economy 2024 Group emissions neutrality scope 1 + 2 Fully commited ESG agenda Sustainable development goals

5. Appendix

Income statement 2024 - 2023 Balance sheet statement 2024 - 2023 Net financial position 2024 - 2023 Contacts

3. Growth strategy

Investor Presentation

INDEX

1. Company overview

At a glance Group structure Vertical integration benefits Intercompany flows: economics circular economy Industry structure Strategic positiong Wide and diversifed portfolio product Sales mix: product & geography Experienced managemenent team Key financial numbers Shareholders and market data

2. Economics & financials 2020 – 2024

Financial results Net sales Ebitda & ebitda margin Net income Net working capital 2024 cash flow analysis Net financial position Consolidated debt maturit 4. ESG approach

Certifications Survey Sustainability Circular economy 2024 Group emissions neutrality scope 1 + 2 Fully commited ESG agenda Sustainable development goals

5. Appendix

Income statement 2024 - 2023 Balance sheet statement 2024 - 2023 Net financial position 2024 - 2023 Contacts

3. Growth strategy

1. Company overview

Neodecortech, a group 100% Made in Italy.

5 companies sharing the same vision and a clear industrial and ESG strategy:

Providing the interior design industry with high-end decors and surfaces enhanced by distinctive Italian flair for a sustainable living.

1. Company overview AT A GLANCE

75 YEARS OF EXPERIENCE

Neodecortech is a top player in the niche of decorative surfaces design and manufacturing (mostly paper, plus plastic more recently) for the interior design and flooring industries.

A HIGHLY SINERGISTIC BUSINESS MODEL

The Group is built around three pillars: printing, impregnation and lamification, paper mill and energy plant. This structure allows the Group to i) exploit cross-selling ca- pacity and ii) save energy costs (electricity and steam).

HIGH SPECIALIZATION THROUGHOUT THE VALUE CHAIN

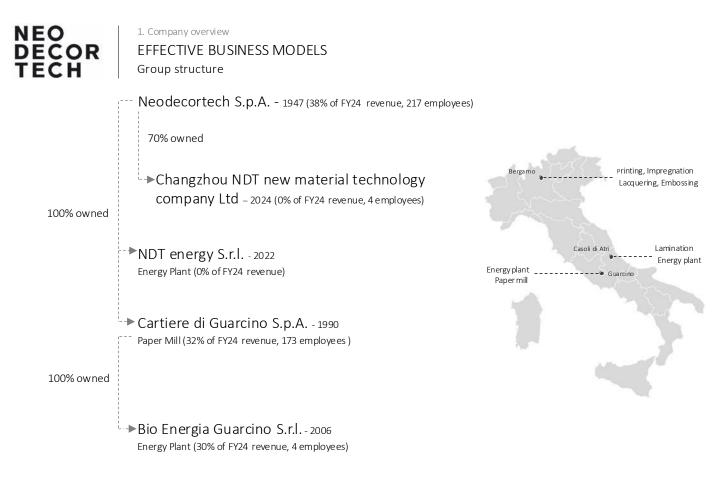
The Group covers every stage of the production process of decorative paper, from paper production, through surface finishing and impregnation, to the finished product and management of end-of-line logistics.

A WELL DIVERSIFIED PORTFOLIO

The Group offers almost 900 types of decorations, representing different natural materials such as wood and stone, surfaces such as metal and cement, as well as textures of textile inspiration and abstracts.

SUSTAINABLE USE OF RESOURCES & CIRCULAR ECONOMY

Scrap paper from production process are employed as secondary raw material. In 2023, about 66 tons of waste paper were collected and delivered for recovery. Furthermore, the energy plant is powered by sustainable bioliquids.



1. Company overview

EFFECTIVE BUSINESS MODELS

Group structure

----Neodecortech S.p.A. - 1947 (38% of FY24 revenue, 217 employees yees)

Founded in 1947, is the parent company of the Group. Under the brand name Confalonieri, Plana and Texte it is specialized in paper printing, polymeric films printing, polymeric lacquering and embossing, paper impregnation and lamination.

Printing: 4 industrial paper printing machines, 1 industrial polymeric printing machines, 2 labo printing machines,

4 digital labo printing machines;

Impregnation: 3 (+1) melamine machines, 1 finish foil/melamine machine, 1800 mm width machine

Lacquering & embossing: 1 + 1 machine for polymeric films;

Lamination: 3 industrial CPL machines, 1 650 mm width CPL machine

70% owned

Changzhou NDT new material technology company Ltd – 2024 (0% of FY24 revenue, 4 employees) Established in 2023, registered office in Changzhou - China and acquired 70% on 15 May 2024. It markets printed decorative paper sold on the local and Far East markets.

→NDT energy S.r.l. - 2022

Energy Plant (0% of FY24 revenue)

Established in 10.2022 is located in Casoli d'Atri (TE) and currently not operative. As of today is waiting for the authorization as a waste-to-energy plant, capable of reusing waste process and satisfy almost all of the heat requirements of NDT "laminate" division.

--▶ Cartiere di Guarcino S.p.A. - 1990

____ Paper Mill (32% of FY24 revenue, 173 employees)

Established in 1990, CDG is located in Guarcino and occupies an area of 144,000 m² (of which 21,000 m² covered). The Company has a production capacity of 50,000 tons/year (2 PM). The Company offers 3 product categories (for high and low pressure lamination as well as for flooring): base paper, unicolor paper, backer paper (underlay and kraft).

100% owned

100% owned

≝ → Bio Energia Guarcino S.r.l. - 2006

Energy Plant (30% of FY24 revenue, 4 employees)

BEG, a cogeneration plant set up in 2006 in Guarcino, produces electrical and thermal energy through three endotherm diesel engines powered by tallow oil with low CO2 emissions. It has a production capacity of 9 steam tons and 20 MW per hour (3 engines) BEG supplies all the energy requirements of the Paper Mill.

1. Company overview

EFFECTIVE BUSINESS MODELS

Vertical integration benefits



KNOW HOW - R&D

(Centralized R&D, co- development with the paper mill) Vertical integration brings competitive advantages in terms of: - flexibility;

- compotitivo purchas
- competitive purchase prices;
- maintaining control over R&D.



- Operating efficiency via the energy plant
- business continuity in case of grid outages;
- virtually full coverage (90%) of power needs;
- production efficiency;

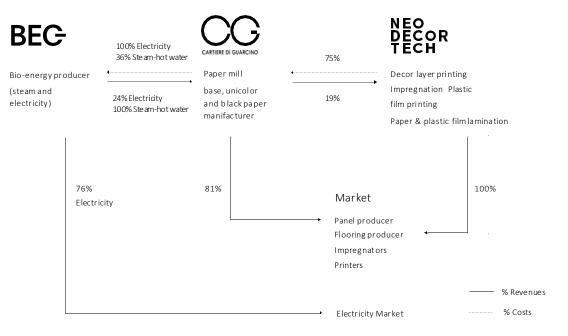


Cost saving

Vertical integration with the energy plant offers competitive advantages, producing significant economies of scale on energy costs (electricity and steam), and generating savings of approximately €5,5M p.a. (2024)

1. Company overview

INTERCOMPANY FLOWS 2024: integration but also a lot of market



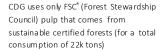
Source: Internal average standardised data 2024

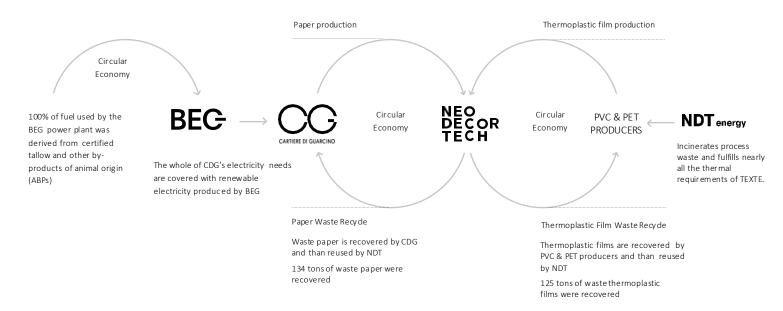


1. Company overview

INTERCOMPANY FLOWS 2024: A FULLY SUSTAINABLE BUSINESS MODEL

A model based on the circular economy approach (see more at section 4)



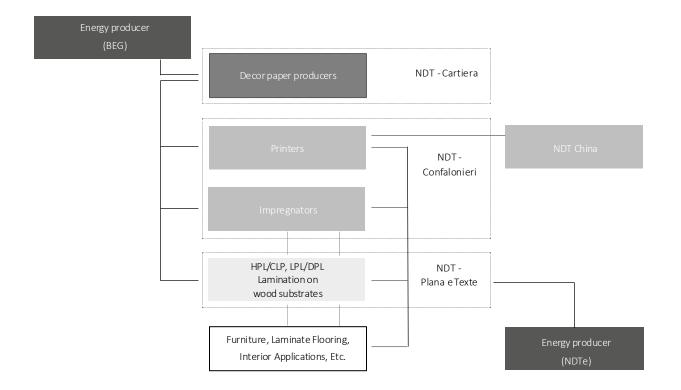




1. Company overview

EFFECTIVE BUSINESS MODELS

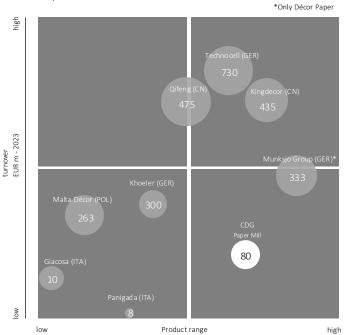
Internal vertical integration to serve across an integrate supply chain

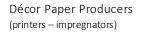


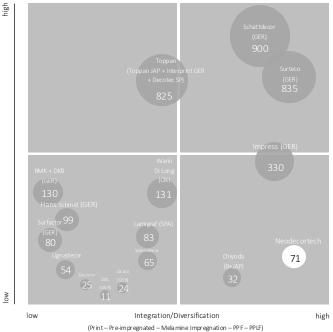


1. Company overview STRATEGIC POSITIONING Competitive arenas

Paper Producers








1. Company overview

STRATEGIC POSITIONING

High price – design products



Low price – retail market



1. Company overview

STRONG BRAND PORTFOLIO FOR A COMPLETE MADE IN ITALY OFFER

	- Base paper - Unicolors - Balancing paper
CONFALONIERI	 Printed decorative papers (DEC) Melamine-impregnated papers (MEL) Finish-foils mainly for the fumiture, laminate flooring and camper/caravan segments (FINISH)
ТЕХТЕ	Paper-based laminates made for the covering, doors and surfaces segments: - Microtop - ThinTop - EOS laminate
PLANA	- EOS Thermo Plastic (rPET) - Polymeric printed films (PPF) addressed to the Luxury Vinyl Tiles flooring segment (PVC, PET, PP) - Plastic printed laminated films (PPLF)

1. Company overview

SUPERIOR MARKET OFFERING

Over 900 designs divided into 7 families 1/3

NDT recently launched EOS, the innovative line of supermatt anti-fingerprint products for the highend surfaces market. Now the over 900 designs are divided in 7 families:



Décor Papers

Semi-finished products used for High and Low Pressure Laminates and flooring divided into three main product types: base papers, unicolours and backing papers.



Decorative printed papers

Produced in woodgrain, stone and fancy designs, our dé cor papers become the surfaces used in the furniture and flooring industries.



Finish Foils

Our Finish foils meet the need for surfacing materials offering an authentic look, texture realism and affordable manufacturing costs.




Melamine Films

Melamine films are decorative papers impregnated with thermoplastic resins that convert into strong and durable surfaces for the furniture and flooring industries.



CONFALONIERI

1. Company overview SUPERIOR MARKET OFFFRING Over 900 designs divided into 7 families 2/3



PPF & PPLF for LVT

Printed plastic films that offer the same high resemblance to natural materials as Decorative papers, despite being produced on a plastic substrate. They are employed in the production of high performance flooring materials (LVT) and vertical surfaces materials (LVT) and vertical surfaces.



A thin unicolor or printed plastic

film of PVC or PET subsequently

lacquered. It has good

mechanical properties and

repellent and particularly

flame propagation.

resistance to abrasion, aging,

chemical agents and attack of

funguses and bacteria. It is water

resistant to fire, thanks to its high

ignition temperatures and low



EOSLAMINATO

Thanks to a specific technology, the acrylic surface of Thin Top EOS LAMINATO acquires extraordinary properties such as: anti fingerprint, high scratch resistance, light fastness, no bacterial proliferation, high resistance to solvents and chemical reagents.

Laminates

Decorative Laminates are surfacing materials produced in continuity with décor papers, which cover a broad spectrum of applications thanks to their resistance, flexibility and superb appearance.

PLANA

TFXTF



1. Company overview

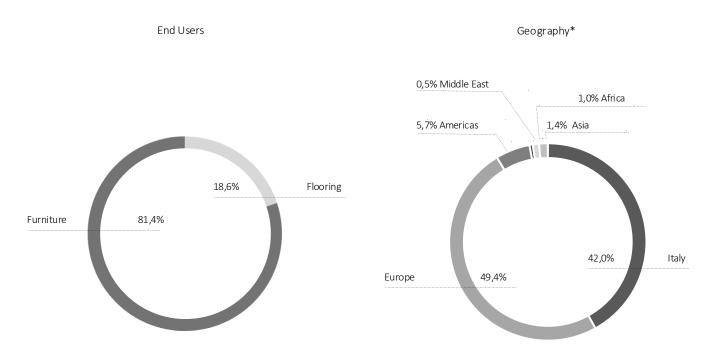
SUPERIOR MARKET OFFERING

Over 900 designs divided into 7 families 3/3





1. Company overview 2024 SALES MIX



* Excluded Energy turnover

1. Company overview

EXPERIENCED MANAGEMENT TEAM

LUCA PELI – Chairman, 2022

- 71, Degree in Electrical Engineering;

-1979, Established HS Elettronica Progetti S.p.A., specialized in process automation, Owner and CEO;

-1989, established Paritel S.p.A., specialized in turnarounds associated with M&A operations, Owner and Managing Director;

- 2015, Consultant and Senior advisor EY for entrepreneurs and private investors, dedicating himself to change management activities, reorganization and recovery processes, as well as M&A transactions.

LUIGI COLOGNI – CEO, 2005

- 60, Degree in Business Administration, MBA from Bocconi University;
- Previous banking experience;
- 1990s, started his experience in the furniture industry, working for multinational companies;
- 2005, joined Confalonieri S.p.A. (now NEODECORTECH Italia), where he is currently CEO.

MASSIMO GIORGILLI - Executive Director, 2003

- 55, Degree in Law, MBA from LUISS University;
- After a short stint with law firms, set up an advisory company;
- 2002, started his experience in the paper mill industry, holding roles in the management control division;
- 2003, joined Cartiere di Guarcino as CFO;
- Following his position as CFO, appointed Executive Director in 2005;
- 2015, appointed CEO of Cartiere di Guarcino and Sole Director in Bio Energia Guarcino.

MARINA FUMAGALLI-CFO, 2023

- 47, Degree in Business Administration, Certified Public Statutory Auditor (2008) and Chartered Accountant (2021)
- 2003, first 16 years experience in primary audit firm, EYfirm;
- 2019, 4 years experience in multinational companies in the Chemicals business, as Group CFO operating on the national and international market.

1. Company overview

KEY FINANCIALS & NUMBERS – 2024



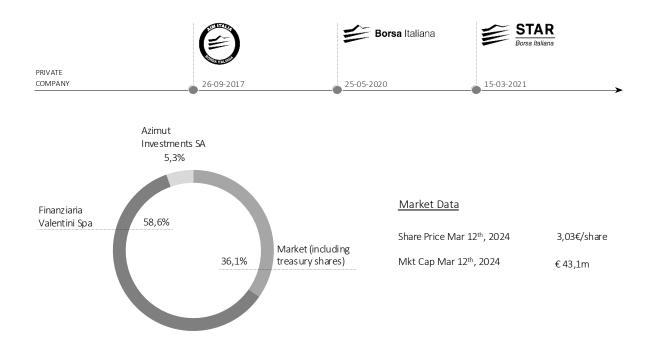
* Excluded Energy turnover



1. Company overview

SHAREHOLDERS AND MARKET DATA

Shareholding structure - updated at <u>19 April 2024</u>

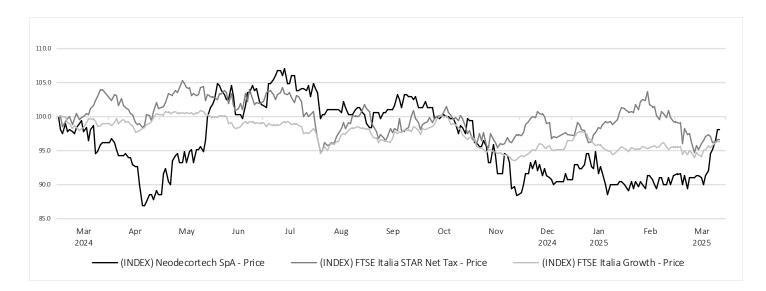




1. Company overview

SHAREHOLDERS AND MARKET DATA

Performance 1Y



2/2

Analyst Coverage

Company Name	date	Target price €/share
Websim Intermonte	Mar. 25, 2025	4,8 (previous 4,3)
MidCap	Mar. 20, 2025	4,5 (previous 4,5)

23

Investor Presentation

INDEX

1. Company overview

At a glance Group structure Vertical integration benefits Intercompany flows: economics circular economy Industry structure Strategic positiong Wide and diversifed portfolio product Sales mix: product & geography Experienced managemenent team Key financial numbers Shareholders and market data

2. Economics & financials 2020 - 2024

Financial results Net sales Ebitda & ebitda margin Net income Net working capital 2024 cash flow analysis Net financial position Consolidated debt maturity 4. ESG approach

Certifications Survey Sustainability Circular economy 2024 Group emissions neutrality scope 1 + 2 Fully commited ESG agenda Sustainable development goals

5. Appendix

Income statement 2024 - 2023 Balance sheet statement 2024 - 2023 Net financial position 2024 - 2023 Contacts

3. Growth strategy

2. Results FINANCIAL RESULTS: 2020 – 2024

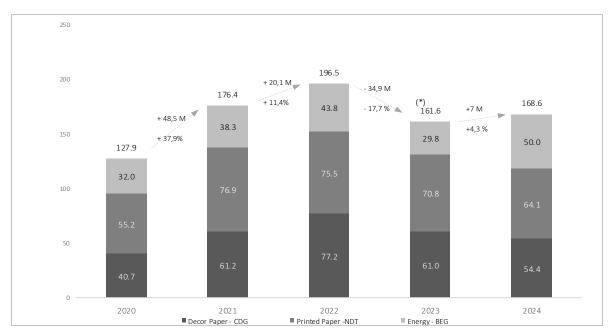
(in € milions)	2020	2021	2022	2023	2024
Net Sales	127,8	176,4	196,5	161,6	168,6
% change	-3,9%	38,0%	11,4%	-17,8%	4,3%
Ebitda	14,6	18,1	16,0	13,9	16,6
Ebitda Margin %	11,4%	10,3%	8,1%	8,6%	9,9%
Net income	3,5	6,7	8,4 (1)	2,8	4,0
Net income %	2,8%	3,8%	4,3%	1,8%	2,4%
NFP	-39,9	-29,3	-30,7	-25,9	-33,1 ⁽²⁾
NFP/Ebitda	2,73	1,62	1,92	1,86	1,99

(1) Net income 2022 includes the effects of the extraordinary item MICA debt/credit cancelled (€2,9M)

(2) The net financial debt as of 31 December 2024 does not include the amount collected related to the PMG and maximization period, totaling \in 18 million. Including this amount, the net financial position would have remained stable compared to the figure as of 31 December 2023 (\in 15.4M vs \in 15.1M).

2. Results Net SALES - €M

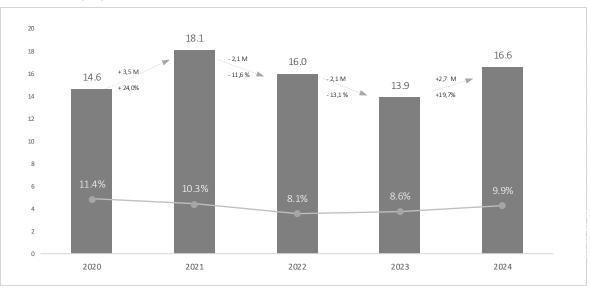
2020 – 2024 Net Sales (€/M)



(*) in 2023 Energy plan (BEG) didn't generate revenue as a consequence of the stop in the production from April 1 - May 15, 2023 and from October 1 - December 10, 2023.

2. Results

EBITDA & EBITDA MARGIN ^(*) - €M

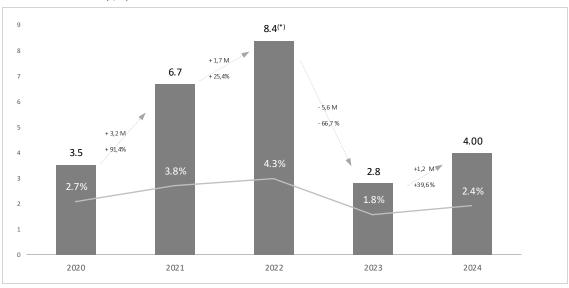


2020-2024 EBITDA(€/M)

(*) % (EBITDA on Net Sales)

The 2022 lower EBITDA margin on revenue is due to raw material price increases and to abnormal energy costs.

2. Results NET INCOME - €M



2020 - 2024 Net Income (€/M)

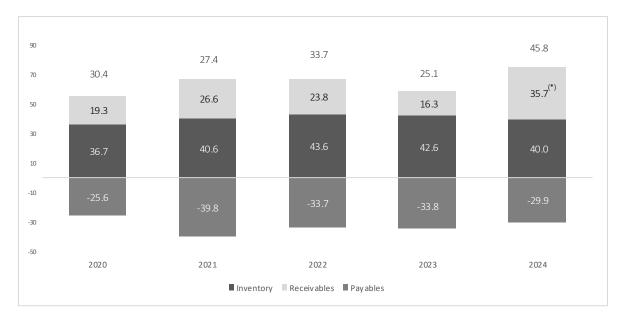
% (NET INCO ME on Net Sales)

(*) Net income 2022 includes the effects of the extraordinary item MICA debt/credit cancelled (€2,9M)

2. Results

NET WORKING CAPITAL - €M

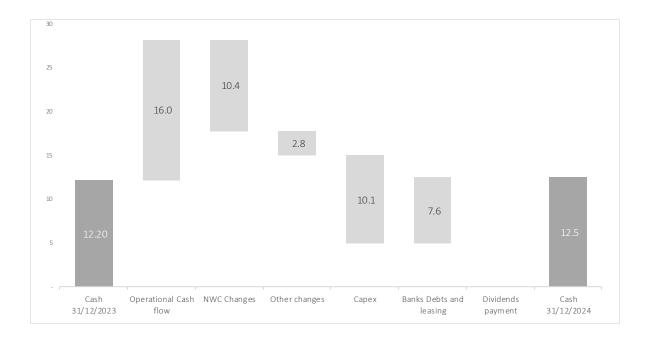
2020 – 2024 Net Working Capital (€/M)



(*) The amount includes 17,8 ml€ related to BEG's account receivables of PMG program

2. Results

2024 CASH FLOW ANALYSIS - €/M



At 2024 the Group not yet collected the credit maximization and PMG from authorities amounted to ${\rm \in 18~M}$

2. Results

NET FINANCIAL POSITION - €M

2020 - 2024 Net financial position (€/M)

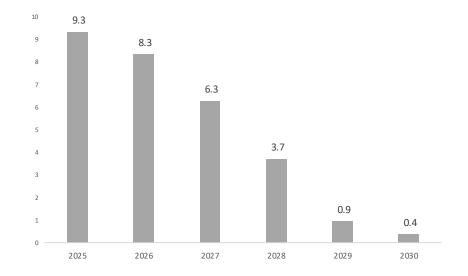


The net financial debt as of 31 December 2024 does not include the amount collected related to the PMG and maximization period, totaling \in 18 million. Including this amount, the net financial position would have remained stable compared to the figure as of 31 December 2023 (\in 15.4M vs \in 15.1M).

2. Results

CONSOLIDATED DEBT MATURITY at 31 December 2024

Debt Repayment plan (€/M) One covenants on CDG long term debts



Investor Presentation

INDEX

1. Company overview

At a glance Group structure Vertical integration benefits Intercompany flows: economics circular economy Industry structure Strategic positiong Wide and diversifed portfolio product Sales mix: product & geography Experienced managemenent team Key financial numbers Shareholders and market data

2. Economics & financials 2020 – 2024

Financial results Net sales Ebitda & ebitda margin Net income Net working capital 2024 cash flow analysis Net financial position Consolidated debt maturit 4. ESG approach

Certifications Survey Sustainability Circular economy 2024 Group emissions neutrality scope 1 + 2 Fully commited ESG agenda Sustainable development goals

5. Appendix

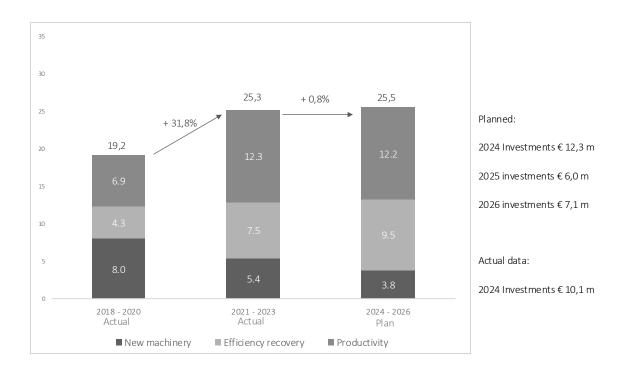
ncome statement 2024 - 2023 Balance sheet statement 2024 - 2023 Net financial position 2024 - 2023 Contacts

3. Growth strategy

3. Growth strategy

INVESTMENT OPPORTUNITIES 2024 – 2026 (€/M)

Tangible & Intangible investments



Investor Presentation

INDEX

1. Company overview

At a glance Group structure Vertical integration benefits Intercompany flows: economics circular economy Industry structure Strategic positiong Wide and diversifed portfolio product Sales mix: product & geography Experienced managemenent team

2. Economics & financials 2020 – 2024

Financial results Net sales Ebitda & ebitda margin Net income Net working capital 2024 cash flow analysis Net financial position Consolidated debt maturit 4. ESG approach

Certifications Survey Sustainability Circular economy 2024 Group emissions neutrality scope 1 + 2 Fully commited ESG agenda Sustainable development goals

5. Appendix

Income statement 2024 - 2023 Balance sheet statement 2024 - 2023 Net financial position 2024 - 2023 Contacts

3. Growth strategy

CERTIFICATIONS

The Group certifications are the tangible proof of its focus toward sustainable production. All Group companies have the following in place:

Code of Ethics

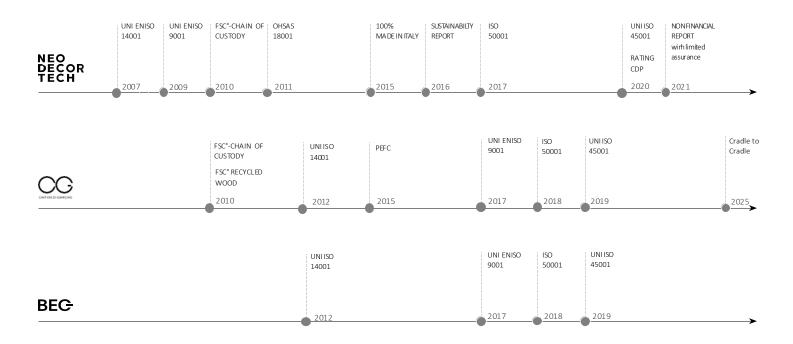
Organisational Model	Pursuant to Legislative Decree 231/2001
QHSE Policy	Quality, Health, Safety and Environmental
100% MADE IN ITALY*	Italian original quality of the products
FS <i>C</i> °	Forest Stewardship Council - CHAIN OF CUSTODY Programme
PEFC**	for the Endorsement of Forest Certification Quality
UNI EN ISO 9001:2015 UNI	management systems
EN ISO 14001:2015 UNI ISO	Environmental management systems
45001:2018 UNI EN ISO	Occupational health and safety management systems
50001:2018 UNI CEI EN ISO	Energy management systems
Cradle to Cradle**	Circularity certification

*Neodecortech S.p.A. only **Cartiere di Guarcino S.p.A. only



4. Neode cortech's Sustainability Approach

CERTIFICATIONS HISTORY



Source: Company information



4. Neodecortech's Sustainability Approach

CERTIFICATIONS

System certifications

Product certifications



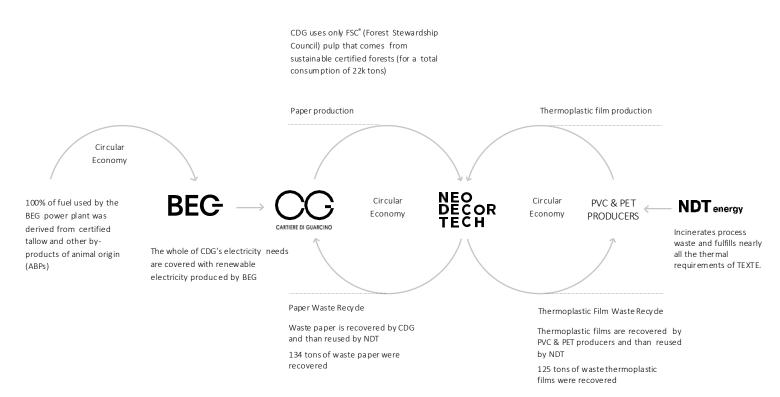


4. Neode cortech's Sustainability Approach SURVEY SUSTAINABILITY - RATINGS





A FULLY SUSTAINABLE BUSINESS MODEL Circular economy

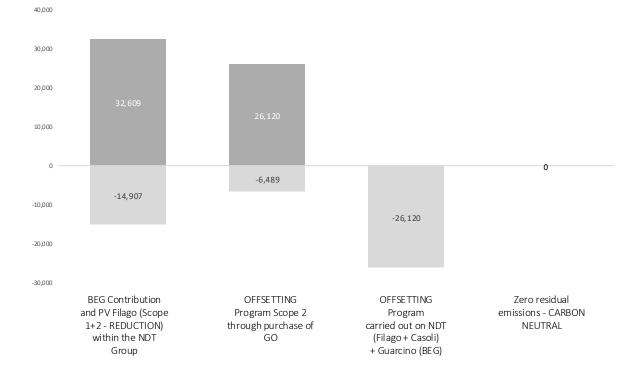


4. Neodecortech's Sustainability Approach

CO2 eq - Ton

A FULLY SUSTAINABLE BUSINESS MODEL From 2023 onward the Group is Carbon neutral scope 1 + 2

2023 Neutralization and Offsetting (Scope 1+2)

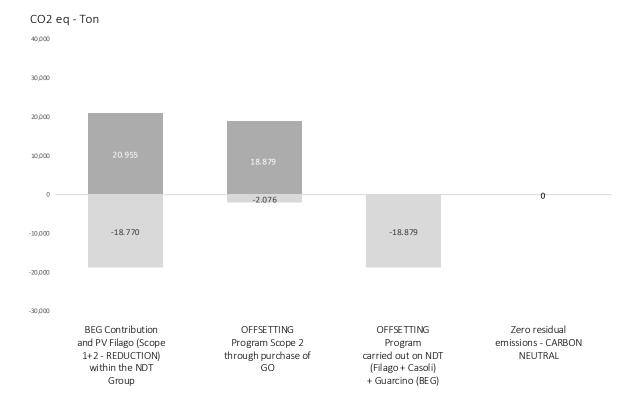


41

4. Neode corte ch's Sustainability Approach

A FULLY SUSTAINABLE BUSINESS MODEL From 2023 onward the Group is Carbon neutral scope 1 + 2

2024 Neutralization and Offsetting (Scope 1+2) -35,7% versus 2023



42

4. Neodecortech's Sustainability Approach FULLY COMMITTED TO ESG AGENDA 1/3

Environment & Circular Economy:

2024

Confirmation of Group Carbon Neutrality (Scope 1 + Scope 2).

Fuel used by the BEG power plant was derived from certified tallow and other by products of animal origin (ABPs).

CDG uses only FSC (Forest Stewardship Council) pulp for a total consumption. FSC pulp comes from sustainable certified forests.

More than 30% electricity produced by BEG was used to cover the whole of CDG's electricity needs. CDG is one of the few paper producers in the world to be entirely run on renewable electricity.

Waste paper were recovered and PVC and rPET were delivered to disposers who adehere to the European Recovinyl initiative and recovered.

rPET, used for the new EOS anti-fingerprint surfaces, is purchased with a component obtained from recycled material in the amount of 70%.

Use of photovoltaic systems at both the Filago plant (999kW) and Casoli plant (500kW).

Installation of a cellulosic biomass gneration plant in the Casoli site to reduce the amount of waste materials.

With reference to the reduction of emissions to scope 3, introduction of the intermodal rail/road transport for certain routes.

Carbon credits purchased in 2024 will be sufficient to offset the remaining emissions of the year 2024 as well.

Next steps include evaluating possible ways to participate in projects developed by Sendeco for offsetting residual CO2 eq tonnes starting in 2025.

4. Neode cortech's Sustainability Approach

FULLY COMMITTED TO ESG AGENDA 2/3

Social

2024

. 15.571 hours of training delivered 11 Scholarship program for employees' children New policy on diversity issued. In 2024 women represented 16% of the employees 398 employees of which 207 < 50 years-old Contract: 98% full time and permanent Corporate donations to support local community life, cultural and charitable associations for 33.600€ Collaborations with high schools aimed at training young specialists, also aimed at hiring new professionals

Projects 2025

 $Planning \ of \ additional \ initiatives \ to \ support \ the \ territory \ through \ donations \ or \ donations \ aimed \ at \ promoting \ cultural \ and \ / \ or \ charitable \ activities$

4. Neodecortech's Sustainability Approach
 FULLY COMMITTED TO ESG AGENDA
 3/3

Governance and reporting:

Organizational model in place pursuant to Legislative Decree 231/2001 adopted in all companies

Code of Ethics adopted in all companies

Code of Conduct of Borsa Italiana: comply or explain

Board of Directors: 9 members Gender balance: 4 women, 5 men Independency: 4 independent

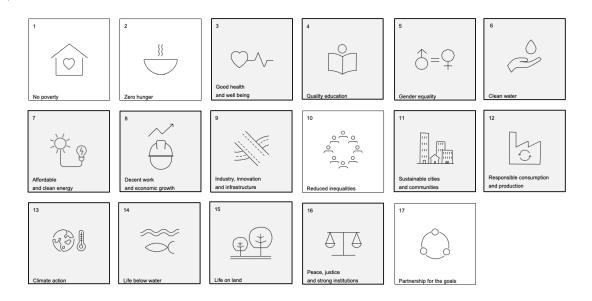
Internal Committees on: Remuneration and Appointments Risk Control & Sustainability Transactions with related parties

Sustainability reporting

Since 2016 the Group has submitted the Sustainability reporting, but starting from 2021 has prepared and submitted, on a voluntary basis, the Sustainability report, GRI compliant, under the Corporate Sustainability Reporting Directive (CSRD)

4. Neodecortech's Sustainability Approach

SUSTAINABLE DEVELOPMENT GOALS



The 2030 Agenda for Sustainable Development set by the United Nations in 2015 expresses the global plan of action for sustainable development, by tackling issues of universal concern such as poverty, hunger, lack of education, climate change, gender inequality, lack of access to clean water and energy.

17 Sustainable Development Goals (SDGs) spread over 169 targets to achieve by 2030:

Neodecortech has identified 13 of these targets it can tangibly contribute to through its own businesses and production environment, identifying for each one commitments and performance indicators.

Investor Presentation

INDEX

1. Company overview

At a glance Group structure Vertical integration benefits Intercompany flows: economics circular economy Industry structure Strategic positiong Wide and diversifed portfolio product Sales mix: product & geography Experienced managemenent team Key financial numbers

Financial results Net sales Ebitda & ebitda margin Net income Net working capital 2024 cash flow analysis Net financial position Consolidated debt maturity 4. ESG approach

Certifications Survey Sustainability Circular economy 2024 Group emissions neutrality scope 1 + 2 Fully commited ESG agenda Sustainable development goals

5. Appendix

Income statement 2024 - 2023 Balance sheet statement 2024 - 2023 Net financial position 2024 - 2023 Contacts

3. Growth strategy

Appendix INCOME STATEMENT 2024 – 2023

(Euro thousands)	31 December 2024	%	31 December 2023	%	Change	Change %
Revenue from sales and services	168.575	100,0%	161.604	100,0%	6.971	4,3%
Changes in work in progress, semi-finished and finished products	(945)	(0,6%)	3.250	2,0%	(4.195)	(129,1%)
Other revenue	4.108	2,4%	7.215	4,5%	(3.107)	(43,1%)
Value of Production	171.738	101,9%	172.069	106,5%	(331)	(0,2%)
Raw and ancillary materials and consum.	(107.227)	(63,6%)	(105.759)	(65,4%)	(1.468)	1,4%
Other operating expense	(26.551)	(15,8%)	(31.436)	(19,5%)	4.885	(15,5%)
Value Added	37.960	22,5%	34.874	21,6%	3.086	8,8%
Personnel expense	(21.327)	(12,7%)	(20.983)	(13,0%)	(344)	1,6%
EBITDA	16.633	9,9%	13.891	8,6%	2.742	19,7%
Amortization and depreciation	(9.096)	(5,4%)	(9.151)	(5,7%)	55	(0,6%)
Allocations	(53)	(0,0%)	(98)	(0,1%)	45	(45,9%)
ЕВІТ	7.484	4,4%	4.642	2,9%	2.842	61,2%
Financial expense	(2.740)	(1,6%)	(2.436)	(1,5%)	(304)	12,5%
Financial income	433	0,3%	401	0,2%	32	8,0%
Profit/(loss) before tax	5.177	3,1%	2.607	1,6%	2.570	98,6%
Income tax	(1.200)	(0,7%)	241	0,1%	(1.441)	(597,9%)
Profit/(loss) for the year	3.977	2,4%	2.848	1,8%	1.129	39,6%

Appendix

BALANCE SHEET STATEMENT - ASSETS FY 2024 – FY 2023

Assets (Euro thousands)	31 Dec 2024	%	31 Dec 2023	%	Change	Change %
Intangible assets	3.317	1,9%	777	0,5%	2.540	326,9%
Tangible assets	74.480	42,9%	75.969	46,1%	(1.489)	(2,0%)
Equity investments	0	0,0%	0	0,0%	0	-
Other non-current assets	358	0,2%	400	0,2%	(42)	(10,5%)
Non-current financial receivables	512	0,3%	445	0,3%	67	15,1%
Deferred tax assets	1.055	0,6%	1.881	1,1%	(826)	(43,9%)
Non-current assets	79.722	46,0%	79.472	48,2%	250	0,3%
Inventory	40.049	23,1%	42.598	25,8%	(2.549)	(6,0%)
Trade receivables	35.713	20,6%	16.276	9,9%	19.437	119,4%
Receivables from tax consolidation	348	0,2%	438	0,3%	(90)	(0,1%)
Tax receivables	1.989	1,1%	1.652	1,0%	337	20,4%
Current financial receivables	81	0,0%	0	0,0%	0	-
Other current receivables	3.081	1,8%	12.211	7,4%	(9.130)	(74 <i>,</i> 8%)
Cash funds	12.483	7,2%	12.157	7,4%	326	2,7%
Current assets	93.744	54,0%	85.332	51,8%	8.412	9,9%
Total Assets	173.466	100,0%	164.804	100,0%	8.662	5,3%

Appendix

BALANCE SHEET STATEMENT- EQUITY AND LIABILITIES

FY 2024 - FY 2023

Equity and liabilities (Euro thousands)	31 Dec 2024	%	31 Dec 2023	%	Change	Change %
Share capital	18.804	10,8%	18.804	11,4%	0	0,0%
Share premium reserve	18.864	10,9%	18.864	11,4%	0	0,0%
Other reserves	30.276	17,5%	28.185	17,1%	2.091	7,4%
Prior years' profit (loss)	8.761	5,1%	8.761	5,3%	0	0,0%
Profit (loss) for the year	4.057	2,3%	2.848	1,7%	1.209	42,5%
Group equity	80.762	46,6%	77.462	47,0%	3.300	4,3%
Equity attributable to non-controlling interests	43	0,0%	0	0,0%	43	-
Profit (loss) for the year attributable to non- controlling interests	(80)	0,0%	0	0,0%	(80)	-
Total equity attributable to non-controlling interests	(37)	0,0%	0	0.0%	(37)	-
Total equity	80.725	46,5%	77.462	47,0%	3.263	4,2%
Provisions for risks and charges	771	0,4%	825	, 0,5%	(54)	, (6,5%)
Deferred tax	5.534	3,2%	5.941	3,6%	(407)	(6,9%)
Post-employment benefits	2.091	1,2%	2.080	1,3%	11	0,5%
Non-current financial liabilities	19.968	11,5%	22.179	13,5%	(2.211)	(10,0%)
Non-current liabilities	28.364	16,4%	31.025	18,8%	(2.661)	(8,6%)
Trade payables	29.951	17,3%	33.792	20,5%	(3.841)	(11,4%)
Payables from tax consolidation	31	0,0%	117	0,1%	(86)	(73,5%)
Tax payables	1244	0,7%	786	0,5%	458	58,3%
Current financial liabilities	25.689	14,8%	15.844	9,6%	9.845	62,1%
Total equity and liabilities	173.466	100,0%	164.804	100,0%	8.662	5,3%

Appendix

NET FINANCIAL POSITION FY 2024 – FY 2023

(Euro thousands)	31 December 2024	31 December 2023	Change
A. Cash funds	12.483	12.157	326
B. Cash and cash equivalents	0	0	0
C. Other current financial assets	82	0	82
D. Cash (A+ B + C)	12.565	12.157	408
E. Current financial debt	(16.226)	(9.578)	(6.648)
F. Current portion of non-current financial debt	(9.464)	(6.266)	(3.198)
G. Current financial debt (E + F)	(25.690)	(15.844)	(9.846)
H. Net current financial debt (G - D)	(13.125)	(3.687)	(9.438)
I. Non-current financial debt	(19.968)	(22.179)	2.211
J. Debt instruments	0	0	0
K. Trade payables and other non-current payables	0	0	0
L. Non-current financial debt (I + J +K)	(19.968)	(22.179)	2.211
M. Total financial debt (H + L)	(33.093)	(25.866)	(7.227)

Appendix KEY CONTACTS

ISSUER

SPECIALIST

BPER:

NEO DECOR TECH

Luigi Cologni – CEO & Investor relator Email: <u>l.cologni@ne odecortech.it</u>

Marina Fumagalli - CFO Email: <u>m.fumagalli@neodecortech.it</u> Banca Lorenzo Edmondo Bondi

Email: lorenzoedmondo.bondi@bper.it

CORPORATE BROKING

Chiara Tavazzi Email: <u>chiara.tavazzi@intermonte.it</u>

Swebsim



Mathias Paladino <u>Email: mathias.paladino@tpicap.com</u>

Decors and surfaces for sustainable living.